SILVER VALLEY USD

MID-YEAR LCAP PRESENTATION 2024



SVUSD 2023 DATA POINTS

- CAASPP Results
- **ELPAC**
- Rtl
- Attendance
- Discipline
- Academic Measures





CAASPP & ELPAC





SVUSD 2022-23 CAASPP DATA

				%
Grade	20-21	21-22	22-23	Change
3	28%	44%	47%	19%
4	34%	34%	38%	4%
5	48%	45%	42%	-6%
6	28%	31%	35%	7%
7	47%	40%	41%	-6%
8	35%	42%	36%	1%
11	63%	51%	61%	-2%
Overall	39%	40%	42%	3%

				%
Grade	20-21	21-22	22-23	Change
3	25%	45%	42%	17%
4	25%	35%	31%	6%
5	21%	26%	22%	1%
6	17%	17%	16%	-1%
7	25%	22%	21%	-4%
8	18%	25%	25%	7%
11	35%	27%	25%	-10%
Overall	23%	29%	27%	4%

2023 ELA

2023 Math

2022-23 ELPAC

	20-21	21-22	22-23
Well Developed (4)	17%	11%	23%
Moderately Developed (3)	35%	31%	31%
Somewhat Developed (2)	35%	43%	38%
Beginning (1)	13%	14%	7%



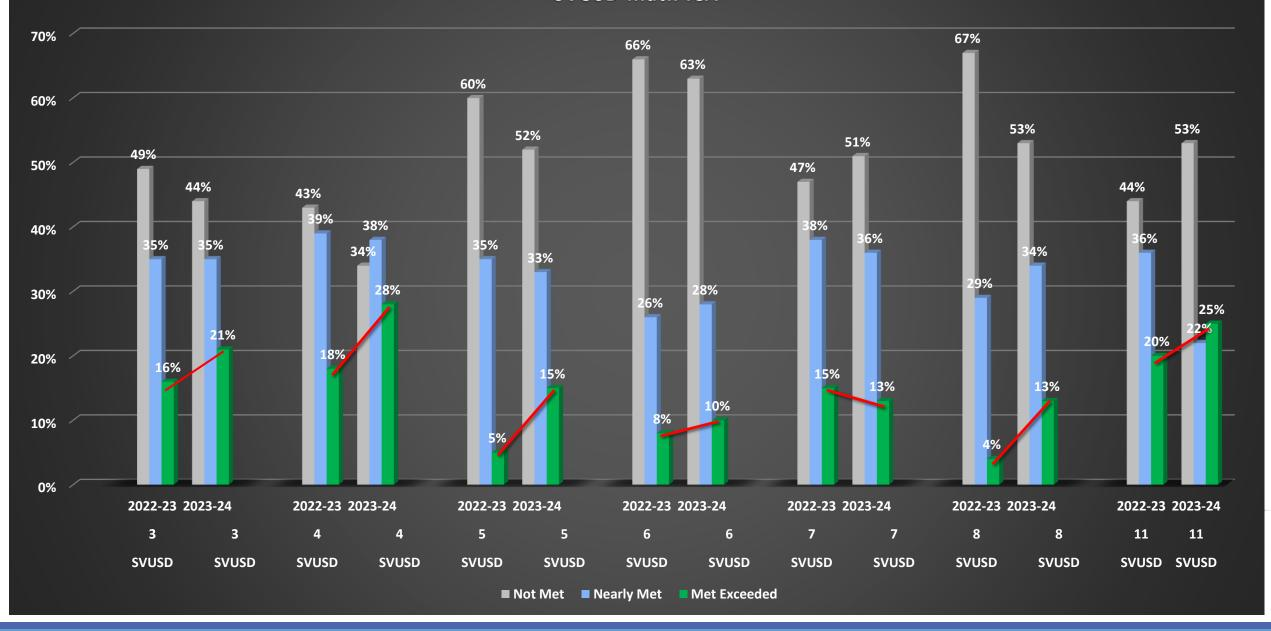
2023 INTERIM CUMULATIVE ASSESSMENT (ICA)





SILVER VALLEY UNIFIED SCHOOL DISTRICT

SVUSD Math ICA



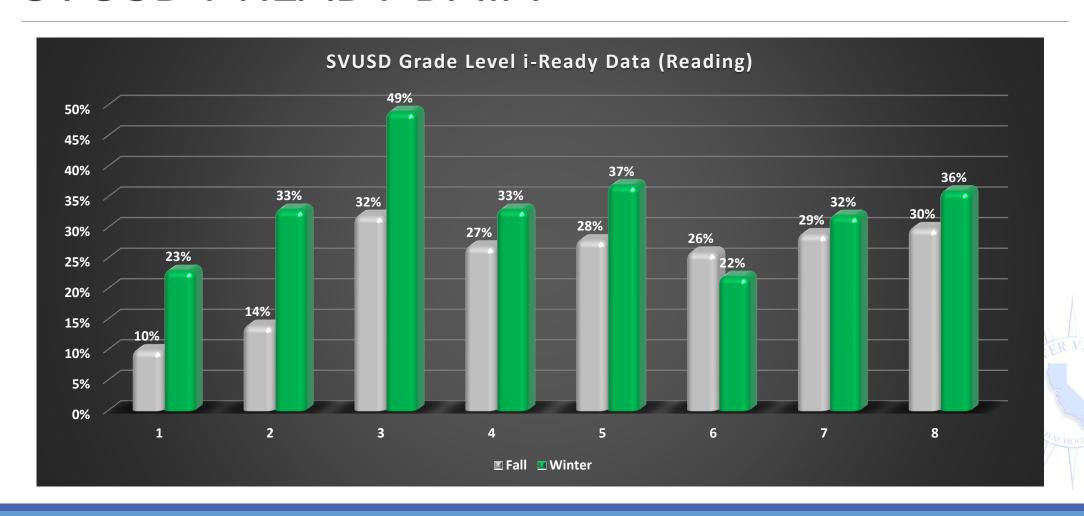
SILVER VALLEY UNIFIED SCHOOL DISTRICT

SVUSD INITIATIVES

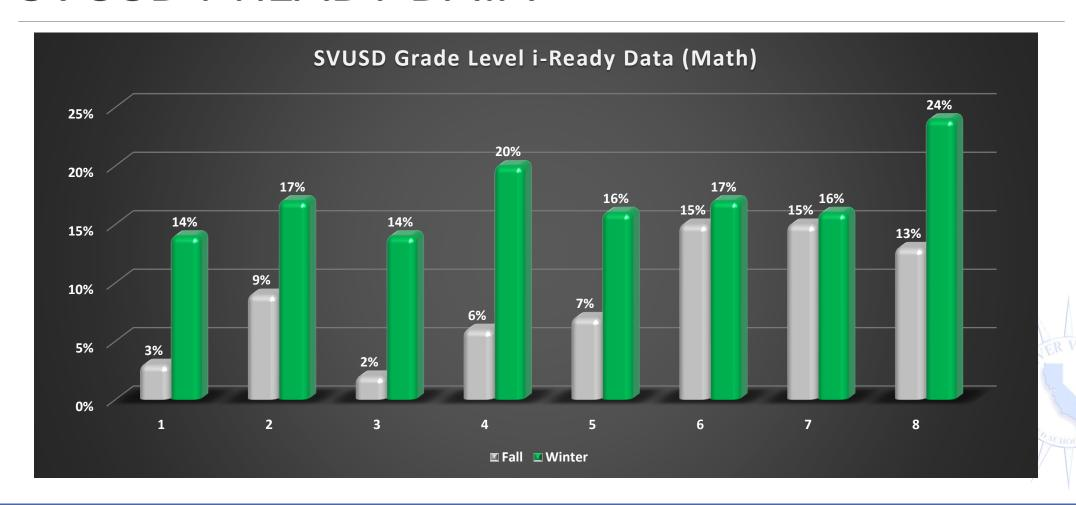
- Focus on Writing
- Orton/Gillingham Literacy Training (K-3)
- Pacing Guides
 - Math
 - ELA
- From ExactPath to i-Ready
 - Math
 - **ELA**



SVUSD I-READY DATA

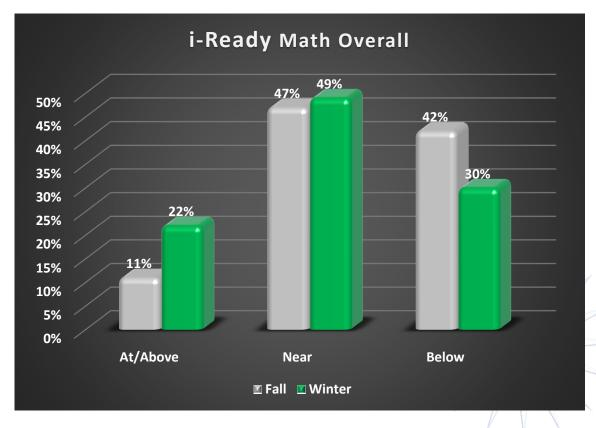


SVUSD I-READY DATA



SVUSD I-READY DATA





ATTENDANCE & DISCIPLINE



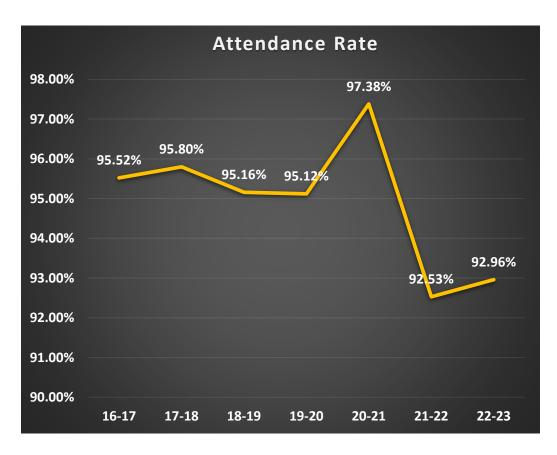


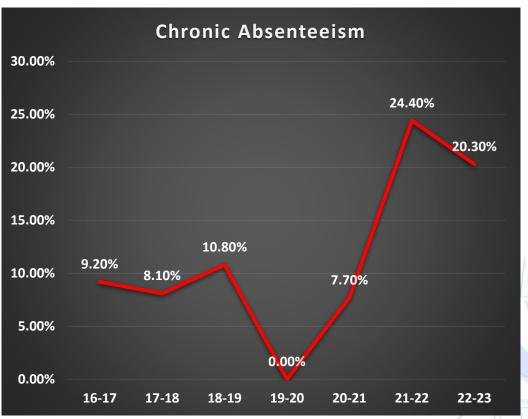
DISCIPLINE





ATTENDANCE









ACADEMIC MEASURES



Academic Measures

Measure

AP Testing

❖ A-G Course Completion

CTE Pathways

Graduation Rate

Dropout Rate

Differentiated Assistance

Comprehensive Support & Improvement

❖ Additional Targeted Support & Improvement

Outcome

49% (46 out of 94) Scored 3 or higher

36% Met UC/CSU Requirements

4 Pathways (SVHS 3; AEC 1)

2019-2023: 98% Graduation Rate

HS: .1%; MS: 0%

23-24 SVUSD Exited DA

23-24 SVA Exited CSI

23-24 FIMS & NES Exited ATSI



SILVER VALLEY UNIFIED SCHOOL DISTRICT

THANK YOU

QUESTIONS?

